# DS1000CA Series Digital Oscilloscope



Product Dimensions: Width×Height×Depth = 303mm×154mm×133mm Weight: 2.3 kg

## ► Application Areas

Design and Debug
 Manufacturing
 Education and Training
 Service and Repair

#### Features and Benefits

- 1. Up to 300MHz Bandwidth
  - 2. 2 GSa/s Real-time Sample Rate and 50 GSa/s Equivalent-time Sample Rate
- 3. Compact design with small footprint to save bench space
  - 4. 5.7" 64K color TFT LCD Display
  - 5. Up to 2000 wfms/s Waveform Update Rate
  - 6. Advanced trigger modes including Edge, Video, Pulse Width, Slope and Alternate
  - 7. Built-in USB Host and USB Device to support USB flash drive and direct system upgrades


Model	DS1302CA	DS1202CA	DS1202CA	DS1062CA
Bandwidth	300 MHz	200 MHz	100 MHz	60 MHz

### ▶ Specifications

Model	DS1302CA	DS1202CA	DS1102CA	DS1062CA	
Bandwidth	300 MHz	200 MHz	100 MHz	60 MHz	
Memory Depth	10 kpts (5 kpts on 2 channels)				
Channels	2 channels + external trigger				
Real-time Sample Rate	2 GSa/s (1 GSa/s on 2 channels)				
Equivalent-time Sample Rate	50 GSa/s 25 GSa/s		Sa/s	10 GSa/s	
Rise Time	1.2 ns	1.8 ns	3.5 ns	5.8 ns	
Input Impedance	1 MΩ    15 pF, 50 Ω		1 MΩ    15 pF		
Timebase Range	1 ns/div ~ 50 s/div	2 ns/div	50 s/div	5 ns/div ~ 50 s/div	

Trigger Modes	Edge, Video, Pulse Width, Slope, Alternate
Vertical Sensitivity	1 mV/div ~ 10 V/div
Vertical Resolution	8 bits
Maximum Input voltage	All Inputs 1MΩ  15pF 300V CAT I or 50Ω 5Vrms Max
Cursor Measurement	Manual, Track and Auto Measure modes.
Math	+, - , ×, FFT
Internal Storage	10 waveforms,10 setups
USB Storage	BMP, CSV, Waveforms and Setups against USB flash drive's limit
Connectivity	USB Device, USB Host, RS-232, Pass/Fail, Out
Display	TFT (64 k color LCD), 320 × 234 resolution
Power Supply	AC:100V~240 V, 45Hz~440Hz, 50VA Max

#### ▶ Intuitive User Interface



Display Intensity Control Adjustable display intensity makes the waveform observations easier

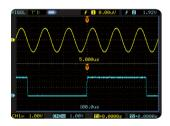


File System
Easy to Use file system supports USB
flash drive and local file storage



Built-in Help System
Easy access to the Built-in help system
by pressing and holding the key for 3
seconds

## ► Advanced trigger modes



Rising & Falling Edge trigger Mainly used to view special signals such as eye-diagrams, formally only available in more advanced digital oscilloscopes



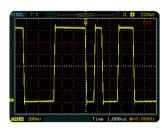
Pulse Width Trigger Triggers on the conditions of special pulses



Slope Trigger Triggers on the signals rise time or fall time that is user defined



Video Trigger Trigger according to the selected video signal



Alternate Trigger Provides a true dual time base display that was common in analog oscilloscopes